Available at Digi-Key M100F / V



High Precision TCXO / VCTCXO Oscillators



2111 Comprehensive Drive Aurora, Illinois 60505 Phone: 630-851-4722 Fax: 630-851-5040

www.conwin.com

US Headquarters: 630-851-4722 European Headquarters +353-61-472221

Description:

The Connor-Winfield M100, M170, and M200 models offer precise frequency stability and excellent phase noise in a 5x3.2mm package.

Through the use of analog temperature compensation, these TCXO's and VCTCXO's are capable of holding sub 100 ppb and 200ppb stabilities over the commercial or industrial temperature ranges.



Basestation, Communications, DSL / ADSL, Femtocell, IP Timing, LTE, Precision GPS, SONET / SDH, WiMAX / WiBro, WLAN.

Features:

Models: M100, M170, M200 Series

- Package: 5 x 3.2mm, 8 Pads
- Frequencies Available: 10, 12.8, 19.2, 20.0, 24.576, or 40.0 MHz
- 3.3 Vdc Operation
- Output Logic: LVCMOS
- Frequency Stability:

M100: ±100 ppb, 0 to 70°C M170: ±100 ppb -20 to 70°C M200: ±200 ppb, -40 to 85°C


- Fixed Frequency TCXO
- Optional Control Voltage VCTCXO
- Low Jitter < 0.50 ps RMS
- Low Phase Noise
- Tape and Reel Packaging
- RoHS Compliant / Lead Free

 ✓ RoHS

Absolute Maximum Ratings

| Parameter | Minimum | Nominal | Maximum | Units | Notes |
|----------------------|---------|---------|-----------|-------|-------|
| Storage Temperature | -40 | - | 85 | °C | |
| Supply Voltage (Vcc) | -0.5 | - | 4.6 | Vdc | |
| Input Voltage (Vc) | -0.5 | - | Vcc + 0.5 | Vdc | |

Ordering Information



100

Frequency Stability and Temperature Range

 $100 = \pm 100$ ppb, 0 to 70°C 170 = ± 100 ppb, -20 to 70°C 200 = ± 200 ppb, -40 to 85°C

Supply Voltage = 3.3 Vdc Output Logic = LVCMOS



CXO or VCTCXO

F = TCXO
V = VCTCXO

- 012.8M

Output Frequency

Frequency Format
-xxx.xM Min
-xxx.xxxxxxM Max
*Amount of numbers after
the decimal point.
M = MHz



| Bulletin | Tx382 |
|----------|---------------|
| Page | 1 of 4 |
| Revision | 02 |
| Date | 25 March 2015 |

Example: Part Number

M100F-012.8M = 5x3.2mm package, ± 100 ppb, 0 to $70\,^{\circ}$ C, 3.3 Vdc, LVCMOS Output, TCXO, 12.8 MHz M100V-019.2M = 5x3.2mm package, ± 100 ppb, 0 to $70\,^{\circ}$ C, 3.3 Vdc, LVCMOS Output, VCTCXO, 19.2 MHz M200F-010.0M = 5x3.2mm package, ± 200 ppb, -40 to $85\,^{\circ}$ C, 3.3 Vdc, LVCMOS Output, TCXO, 10 MHz M200V-020.0M = 5x3.2mm package, ± 200 ppb, -40 to $85\,^{\circ}$ C, 3.3 Vdc, LVCMOS Output, VCTCXO, 20 MHz



Aurora, Illinois 60505 Phone: 630-851-4722

Fax: 630-851-5040 www.conwin.com

| O | perating | Spe | cifica | tions |
|--------|-----------|-----|--------|-------|
| \sim | polatilig | | OIIIOG | |

| Parameter | Minimum | Nominal | Maximum | Units | Notes |
|------------------------------------|--------------------------------------|--------------------|----------------------|--------|-------|
| Output Frequency (Fo) | 10.0, 12.8, 19.2, 20.0, 24.576, 40.0 | | | MHz | |
| Frequency Calibration @ 25 °C | -1.0 | - | 1.0 | ppm | 1 |
| Frequency Stability | (See Oro | lering Information | for full part number | r) | |
| Model M100x and M170x | -100 | - | 100 | ppb | 2 |
| Model M200x | -200 | - | 200 | ppb | 2 |
| Frequency vs. Load Stability | -0.20 | - | 0.20 | ppm | ±5% |
| Frequency vs. Voltage Stability | -0.20 | - | 0.20 | ppm | ±5% |
| Static Temperature Hysteresis | - | - | 0.40 | ppm | 3 |
| Freq. shift after reflow soldering | -1.0 | - | 1.0 | ppm | 4 |
| Long Term Stability | -1.0 | - | 1.0 | ppm | 5 |
| Aging | | | | | |
| per Life (20 Years) | -3.0 | - | 3.0 | ppm | |
| per Day | -40 | - | 40 | ppb | |
| per Second | - | 4.63E-13 | - | pps | |
| Operating Temperature Range | (See Oro | lering Information | for full part number | | |
| Model M100x | Ò | - | 70 | °C | |
| Model M170x | -20 | - | 70 | °C | |
| Model M200x | -40 | - | 85 | °C | |
| Supply Voltage (Vcc) | 3.135 | 3.30 | 3.465 | Vdc | |
| Supply Current (Icc) | - | - | 3.3 | mA | |
| Jitter: | | | | | |
| Period Jitter | - | 3.0 | 5.0 | ps RMS | |
| Integrated Phase Jitter | - | 0.5 | 1.0 | ps RMS | 6 |
| SSB Phase Noise for Fo=12.8 MHz | | | | | |
| @ 10 Hz offset | - | -90 | - | dBc/Hz | |
| @ 100 Hz offset | - | -120 | _ | dBc/Hz | |
| @ 1 KHz offset | - | -140 | _ | dBc/Hz | |
| @ 10 KHz offset | - | -150 | - | dBc/Hz | |
| @ 100 KHz offset | - | -150 | _ | dBc/Hz | |
| @ 1 MHz offset | - | -152 | - | dBc/Hz | |
| SSB Phase Noise for Fo=19.2MHz | | - | | , | |
| @ 10 Hz offset | - | -90 | - | dBc/Hz | |
| @ 100 Hz offset | - | -115 | - | dBc/Hz | |
| @ 1 KHz offset | - | -135 | - | dBc/Hz | |
| @ 10 KHz offset | - | -151 | - | dBc/Hz | |
| @ 100 KHz offset | - | -154 | - | dBc/Hz | |
| @ 1 MHz offset | - | -155 | - | dBc/Hz | |
| Start-Up Time | - | - | 10 | ms | |

Control Voltage Input Characteristics

| Parameter | Minimum | Nominal | Maximum | Units | Notes |
|----------------------------|---------|----------------|---------|-------|-------|
| Control Voltage | 0.3 | 1.65 | 3.0 | V | |
| Frequency Pullability | ±10 | - | - | ppm | |
| Control Voltage Slope | | Positive Slope | | | |
| Monotonic Linearity | - | - | 10 | % | |
| Input Impedance | 100K | - | - | Ohm | |
| Modulation Bandwidth (3dB) | 10 | - | - | KHz | |

LVCMOS Output Characteristics

| Parameter | Minimum | Nominal | Maximum | Units | Notes |
|-----------------------------|---------|---------|---------|-------|-------|
| Load (CL) | - | 15 | - | рF | 7 |
| Voltage (High) (Voh) | 90%Vcc | - | - | Vdc | |
| (Low) (Vol) | - | - | 10%Vcc | Vdc | |
| Duty Cycle at 50% of Vcc | 45 | 50 | 55 | % | |
| Rise / Fall Time 10% to 90% | - | 4 | 8 | ns | |

| Bulletin | Tx382 |
|----------|---------------|
| Page | 2 of 4 |
| Revision | 02 |
| Date | 25 March 2015 |



Aurora, Illinois 60505 Phone: 630-851-4722 Fax: 630-851-5040

www.conwin.com

Package Characteristics

Hermetically sealed ceramic package with grounded metal cover Package

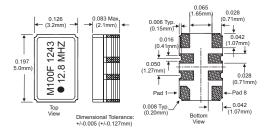
Environmental Characteristics

| Vibration: | Vibration per Mil Std 883E Method 2007.3 Test Condition A. |
|--------------------|---|
| Shock: | Mechanical Shock per Mil Std 883E Method 2002.4 Test Condition B. |
| Soldering Process: | RoHS compliant lead free. See soldering profile on page 2. |

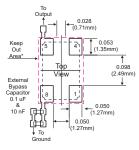
Notes:

- 1. Initial calibration @ 25°C. ±2°C, for VCTCXO's Vc = 1.65V. Specifications at time of shipment after 48 hours of operation.
- 2. Frequency stability vs. change in temperature. [±(Fmax-Fmin)/2.Fo]. For VCTCXO's Vc -= 1.65V
- 3. Frequency change after reciprocal temperature ramped over the operating range. Frequency measured before and after at 25°C
- 4. Two consecutive reflows after 1 hour recovery @ 25°C.
- 5. Frequency drift over 1 year @ 25°C.
- 6. BW = 12 KHz to Fo/2
- 7. Attention: To achieve optimal frequency stability, and in some cases to meet the specification stated on this data sheet, it is required that the circuit connected to this TCXO output must have the equivalent input capacitance that is specified by the nominal load capacitance. Deviations from the nominal load capacitance will have a graduated effect on the stability of approximately 20 ppb per pF load difference.

M100 - M200 Package Outline



M100 - M200 Suggested Pad Layout



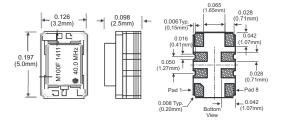
* Do not route any traces in the keep out area. It is

M100 - M200 **Pad Connections**

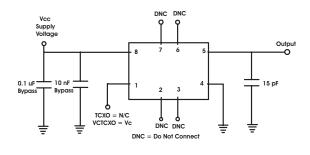
|) |
|---|

Alternate Package Layout for Select Frequencies

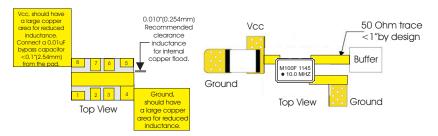
recommended the next layer under the keep out area is to be ground plane




M100 - M200 Test Circuit



M100 - M200 Design Recommendations





| Bulletin | Tx382 |
|----------|---------------|
| Page | 3 of 4 |
| Revision | 02 |
| Date | 25 March 2015 |



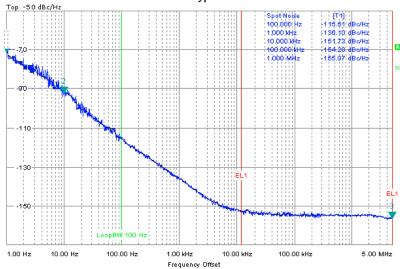
Aurora, Illinois 60505 Phone: 630-851-4722

Fax: 630-851-5040

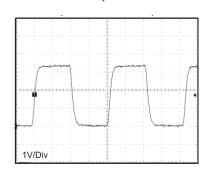
www.conwin.com

Phase Noise Information

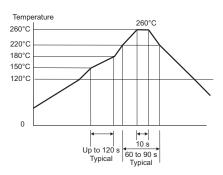
M100V-019.2MHz Typical Phase Noise



LVCMOS Output Waveform

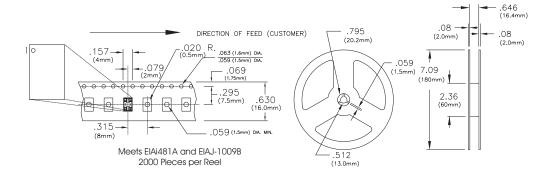


Solder Profile



Meets IPC/JEDEC J-STD-020C

Tape and Reel Information



Revision History

| Revision | Date | Changes |
|----------|----------|--|
| 00 | 10/31/12 | Data sheet released |
| 01 | 09/02/14 | Phase Noise Plot and Specifications Update |
| 02 | 03/25/15 | Updated Frequencies & Alternate Package |

| D | |
|----------|---------------|
| Bulletin | Tx382 |
| Page | 4 of 4 |
| Revision | 02 |
| Date | 25 March 2015 |