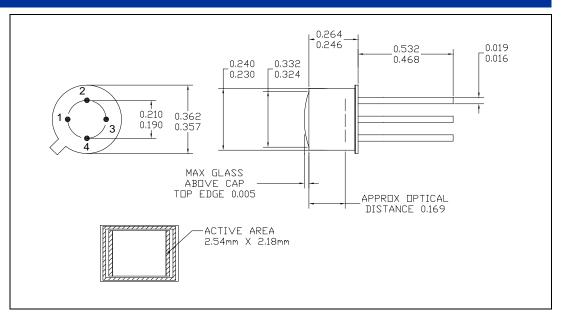


WWW.LUNAINC.COM

Precision – Control – Results





DESCRIPTION

The **SD 112-45-11-221** is a detector/amplifier hybrid that combines a silicon photodiode with an opamp with a feedback resistor and capacitor, available in a hermetic TO-5 metal can package.

RELIABILITY

Contact Luna for recommendations on specific test conditions and procedures.

FEATURES

- Low Noise
- Blue Enhanced
- Feedback Circuit
- Single Supply Operation

APPLICATIONS

- Instrumnetation
- Industrial
- Medical



ABSOLUTE MAXIMUM RATINGS

SYMBOL	MIN	TYP	MAX	UNITS	
Volage V+ to V-	5	-	15	V	T _a = 23°C UNLESS OTHERWISE NOTED
Power Dissipation	-	360	-	mW	-
Storage Temperature	-25	-	+100	°C	-
Soldering Temperature*	-	-	+240	°C	-

^{* 1/16} inch from case for 3 seconds max.



WWW.LUNAINC.COM

Precision – Control – Results

OPTO-ELECTRICAL PARAMETERS

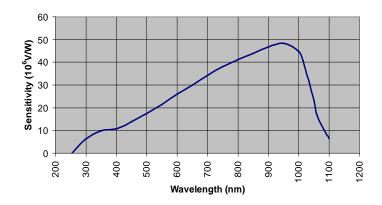
T_a = 23°C UNLESS NOTED OTHERWISE

PARAMETER	TEST CONDITIONS	MIN	ТҮР	MAX	UNITS
Cutoff Frequency	-	-	.13	-	KHZ
Transimpedance Gain	-	-	600	-	$\mathbf{M}\Omega$
Sensitivity	l= 633 nm	2.4x10 ⁸	2.8x10 ⁸	-	V/W
Output Offset Voltage	-	-	.08	±1	mV
Broadband Noise	f= 0.01Hz to 135 Hz	-	-	52	uV_{rms}
Noise Equivalent Power	f= 0.01Hz to 135 Hz	-	3.5x10 ⁻¹⁴	-	W/√Hz
Supply Current	-	-	850	950	μΑ
Output Voltage Swing	-	-	0 to 4.7	0 to 4.7	V

^{**}Response time of 10% to 90% is specified at 830nm wavelength light.

TYPICAL PERFORMANCE

SPECTRAL RESPONSE

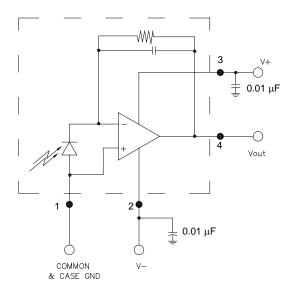




WWW.LUNAINC.COM

Precision - Control - Results

SCHEMATIC AND CONNECTION DIAGRAM



Note: Components shown outside the dashed area are external to the device, and must be supplied by the user.